DIAMOND **Fiber Optic Components**

NETWORK ACCESSORIES

DESCRIPTION

Attenuators are used to adapt the transmitted light power to the characteristics of the implanted receiver.

The in-line fixed attenuators (OAF) provide a precise and repeatable amount of light loss (attenuation) via a doped fiber. This results in wavelength independent and stable attenuation values for typical wavelength bands used in telecommunication applications (1260-1360 and 1460-1580 nm). They are suitable for optical power up to 20 dBm.

They are available in SM PC/APC and MM PC for the following connector types: E-2000®, F-3000®, SC, FC, ST™, Diamond; and are fully compatible with all respective connectors and adapters.

SPECIFICATIONS FOR: E-2000®, F-3000®, SC, FC TYPES

	SINGLEMODE 0° PC				SINGLE MODE 8° APC					UNITS	
Fiber		9/125								μm	
Wavelengths		1260-1360 and 1460-1580							nm		
Nominal attenuation Tolerance*	2 ±0.5	4 ±0.5	5 ±0.5	6 ±0.5	10 ±1		15 ±1.5	20 ±2	25 ±2.5	30 ±2.5	dB dB
Repeatability		<0.5 over service life							dB		
Service life		1000 matings (According to field experience)									
Return loss	>45					>65				dB	
Temperature range	-25/+70							°C			

^{*} Values measured using 1310 or 1550 nm LED source. Additional IL induced by modal noise 0,05 dB/dB. The excess attenuation due to the 2 connections may be as high as 0.5 dB max.

SPECIFICATIONS FOR: STTM SINGLE MODE TYPE

	SINGLE MODE 0° PC						
Fiber	9/125						
Wavelengths	1260-1360 and 1460-1580						
Nominal attenuation Tolerance*	5 ±1.5	10 ±2	15 ±2.5	20 ±3	25 ±3	30 ±3	dB dB
Repeatability	<0.5 dB over service life						
Service life	1000 matings (According to field experience)						
Return loss**	>30 dB						dB
Change in attenuation with temperature*	±0.1 dB (-25 to +70°C)						

^{**} Include reflection contributed by 2 connectors.

DIAMOND

SINGLE MODE PC/APC MULTIMODE PC

Attenuators Family





OAF E-2000® APC/PC

OAF F-3000® APC/PC





OAF SC APC/PC

OAF FC APC/PC





OAF ST™ PC

OAF Diamond PC

DIAMOND SA I Via dei Patrizi 5 I CH-6616 Losone - Switzerland

Tel. +41 58 307 45 45 | e-mail info@diamond-fo.com

ST™ is a registered trademark of AT&T

SPECIFICATIONS FOR: ST™ MULTIMODE TYPE

These in-line fixed attenuators induce attenuation by altering the mode structure of an incident optical signal. The attenuation is dependent on wavelength. These high performance attenuators, available in MM PC version, are fully compatible with all multimode ST™ connectors and mating adapters.

	MULTIMODE 0° PC						
Fiber	50/125						
Wavelengths	850 or 1310						
Nominal attenuation Tolerance*	5 ±1.5	10 ±2	15 ±2.5	dB dB			
Repeatability	<0.5 dB over service live						
Service Life	1000 matings (According to field experience)						
Return loss**	>30 dB						
Change in attenuation with temperature*	±0.1 dB (-25 to +70°C)						

^{*} Values measured with 850 or 1310 nm LED source and include the attenuation contributed by two connectors.
** Include reflection contributed by 2 connectors.

ST™ is a registered trademark of AT&T

SPECIFICATIONS FOR: DIAMOND TYPE

	SINGLE MODE 0° PC							
Fiber	9/125							
Wavelengths	1260-1360 and 1460-1580							
Nominal attenuation Tolerance*	5 ±1.5	10 ±2	15 ±2.5	20 ±3	25 ±3	30 ±3	dB dB	
Repeatability	<0.5 dB over service life							
Service life	1000 matings (According to field experience)							
Return loss**	>30 dB							
Change in attenuation with temperature*	±0.1 dB (-20 to +80°C)							

^{*} Values measured with 1310 or 1550 nm LED source and include the attenuation contributed by two connectors.

^{**} Include reflection contributed by 2 connectors.

OAF E-2000® FEATURES AND BENEFITS

- ▶ Precise attenuation (± 10% tolerance)
- ▶ Suitable for optical power up to +20dBm.
- Removable keyed ferrule
 - Easy and reliable cleaning operation.
 - Ensure precise, repeatable attenuation and extended life for fiber front face.
- Injection moulded housing (UL 94 V0 flammability rating)
 - Durable and economical construction.
 - Connector housing protects and precisely guides the attenuated ferrule and the alignment sleeve.
- Positive locking mechanism with interchangeable color coded thumb-latch
 - Prevents undesired removal of the attenuator, when disengaging the interfaced connector.
 - Eliminated need to grasp around connector body when demating, enabling higher packing density.
- Spring-loaded shutter and spring-loaded protective cap
 - Automatically protects ferrule and sleeve.
 - Protect personnel from eye-damaging laser radiation.

OAF E-2000® CLEANING PROCEDURE

- ➤ Slide the service adapter over the front part of the attenuator, until it locks (audible click).
- ▶ Position the handling tool over the ferrule and turn it for 90 degrees clockwise until it disengages the ferrule.
- Pull the ferrule from the body and remove the alignment sleeve and spacer.
- Proceed to clean both front faces as described in our cleaning procedure.

DIAMOND offers a cleaning set containing alla necessary tools and a 300x microscope for visual inspection.

➤ To assemble the "attenuated ferrule", proceed as follows: Replace the spacer and the alignment sleeve onto the ferrule. Insert the "attenuator ferrule" into the handling tool and position it into the attenuator body. Push the "attenuated ferrule" until it locks into the body.

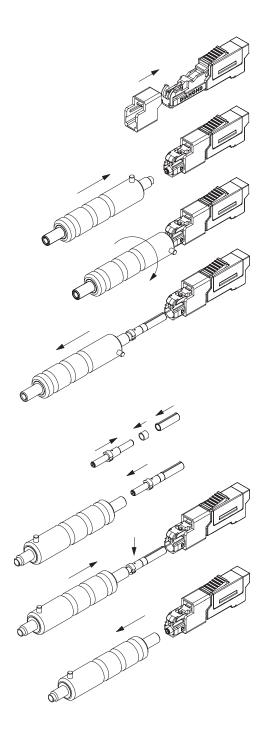
NOTE For 8 degree APC, align mark with latch mechanism to ensure proper APC contact with interfacing fiber.

- Remove the handling tool.
- Remove the service adapter.

Cleaning tools: - Service adapter

- Handling tool

- Cleaning set



OAF F-3000® CLEANING PROCEDURE

The OAF F-3000® series has been designed with a removable ferrule for easy cleaning.

- Slide the service adaptor (Order number provided below) over the male end of the attenuator, to open the dust cap (Fig. 1).
- ▶ Position the ferrule release tool over the attenuator body (Fig. 2) and push it down until the tool engages the metal latching mechanism and the ferrule is released (Fig. 2a).

NOTE Ensure that the ferrule release tool is properly orientated.

- ▶ First remove the ferrule from the attenuator body (Fig. 3) followed by the ferrule release tool.
- ▶ Slide off the alignment sleeve and spacer from the ferrule.
- ► Clean both ends of the ferrule as described in our cleaning procedure.

DIAMOND offers a cleaning set containing all necessary tools and a 300x microscope for visual inspection.

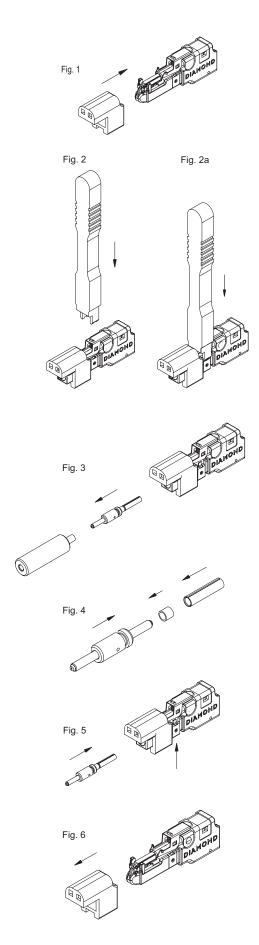
- ➤ Once both ends of the ferrule have been cleaned reassemble the spacer and alignment sleeve (Fig. 4).
- Insert the ferrule in the attenuator body (Fig. 5) until it positively engages, then push up the metal latching mechanism to secure it in place.

NOTE For HRL APC ferrules, ensure that the flat face of the ferrule is facing the top of the attenuator body.

- ▶ Remove the service adapter (Fig 6).
- ▶ The attenuator is now ready for use.

Cleaning tools: - Service adapter

- Handling tool
- Ferrule release tool



TYPE AND DIMENSIONS

OAF E-2000® SM

Available types: OAF E-2000® PC SM

OAF E-2000® APC SM

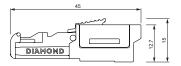
Ferrule type: Standard ø2.5 mm Zirconia/metal insert

Alignment sleeve: Zirconia

External parts: Standard blue plastic housing and latch

for PC, and green for APC version.

Other latch colors available upon request. (Please refer to the part-specific color coding of E-2000® Simplex datasheet).





OAF F-3000® SM

Available types: OAF F-3000® PC SM

OAF F-3000® APC SM

Ferrule type: Standard ø1.25 mm Zirconia/Cu-Ni alloy

Alignment sleeve: Zirconia

External parts: Standard blue plastic housing for PC,

and green for APC version.





OAF SC SM

Available types: OAF SC PC SM

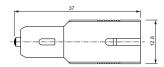
OAF SC APC SM

Ferrule type: Standard ø2.5 mm Zirconia/metal insert

Alignment sleeve: Zirconia

External parts: Standard blue plastic housing for PC,

and green for APC version.





OAF FC SM

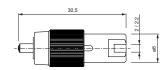
Available types: OAF FC PC SM key Ø2.2 mm

OAF FC APC SM key \emptyset 2.2 mm OAF FC APC SM key \emptyset 2 mm

Ferrule type: Standard ø2.5 mm Zirconia/metal insert

Alignment sleeve: Zirconia

External parts: Metal, Ni-plated brass





OAS STTM MM, 850 or 1310 nm

Available types: OAS ST™ PC MM, 850 nm

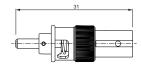
OAS STTM PC MM, 1310 nm

Ferrule type: ø2,5 mm tungsten carbide, removeable,

antirotation keyed

Alignment sleeve: Floating zirconia split sleeve

External parts: Ni-plated Zamak





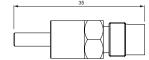
OAF DIAMOND SM

Available types: OAF DIAMOND PC SM

Ferrule type: ø3,5 mm tungsten carbide, removeable,

antirotation keyed

Alignment sleeve: Tungsten carbide External parts: Copper-nickel alloy





ORDER INFORMATION

Please refer to the part numbers provided in the separate P/N list.

For other configurations, please contact your nearest local Diamond representative or fill in the contact form available on the www.diamond-fo.com website.

Other versions, as well as attenuation values and fiber types available upon request.